User Guide for G.C.E. (O/L) Examination – 2021(2022) Application for Re-scrutiny of Results

Log in the Exam Information Center and Select G.C.E. O/L Examination 2021(2022) – Application for Re-Scrutiny of Results

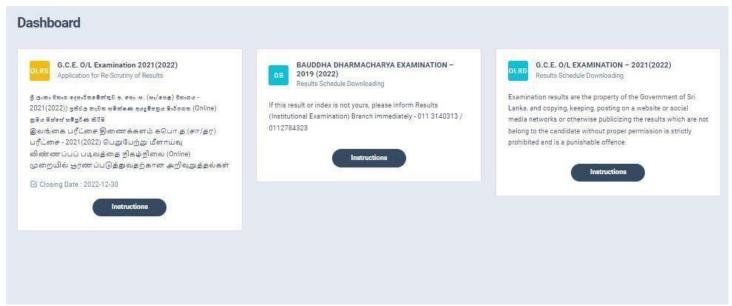


Figure 1

2. Click on "Instructions" on the below tile

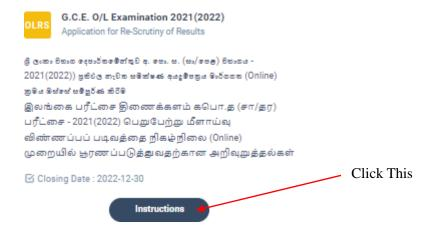
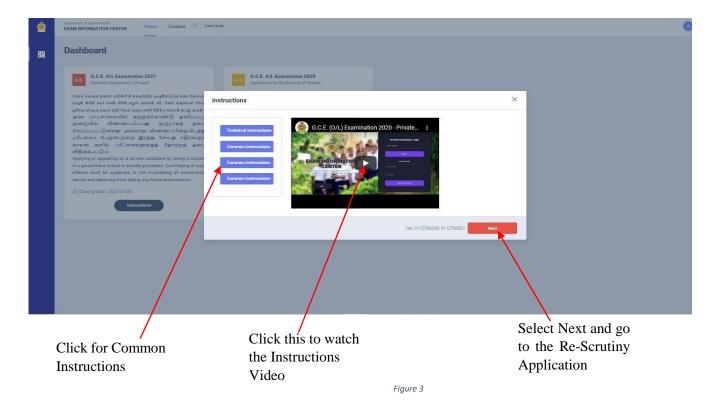
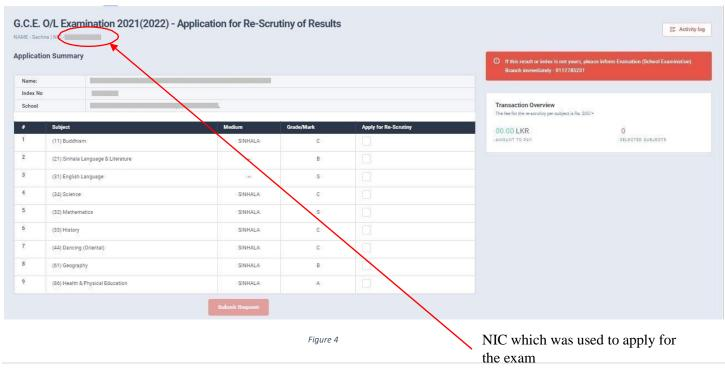


Figure 2

Read the instructions before fill in the application

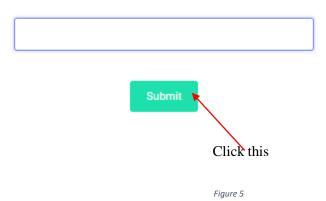


- 3. There are two ways of displaying your results
 - I. After you logged to the system by the NIC which was used to apply for the exam the details of your result sheet will be automatically displayed




II. If you logged by a different **NIC** instead of which was used to apply for the exam, then a message prompts asking the **Index Number**

What is your O/L 2021(2022) Index No?



A. If the entered Index number is **CORRECT**

Index No. found successfully!



B. If the entered Index number is **INCORRECT**

Index No. is invalid!

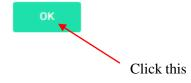
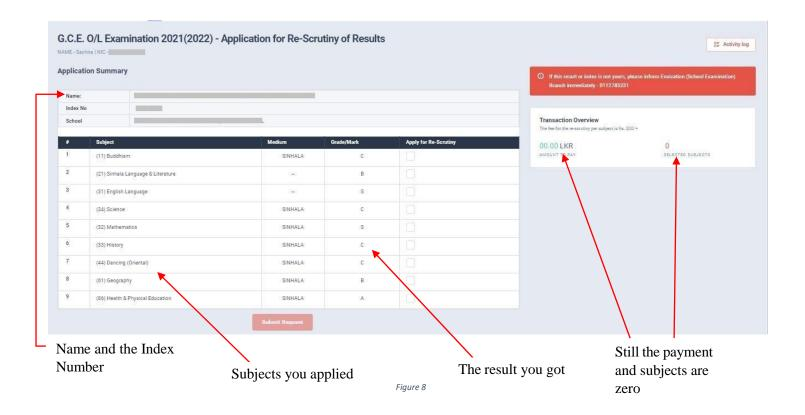


Figure 7

4. Check whether your details are correct

Check your Name, Index Number, Medium and Results

If any of above details are **INCORRECT**, please inform **School Examinations and Evaluation branch immediately – 0112785231, 0112785681, 0112785216**



Now select the subjects you expect to apply for Re-Scrutiny, then only click on it

Submit Request button becomes active,

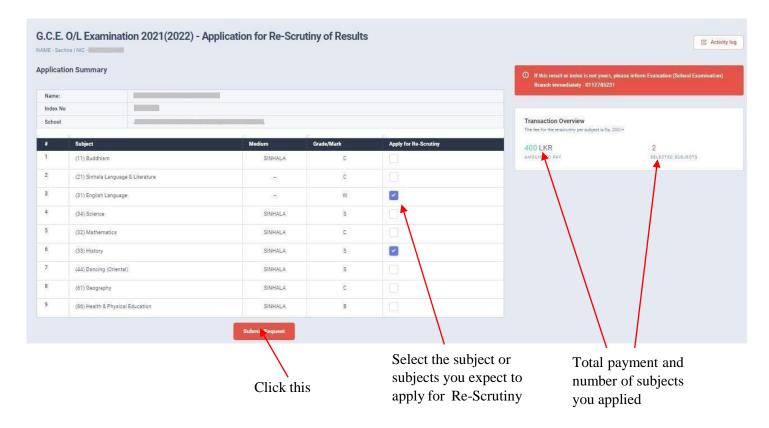
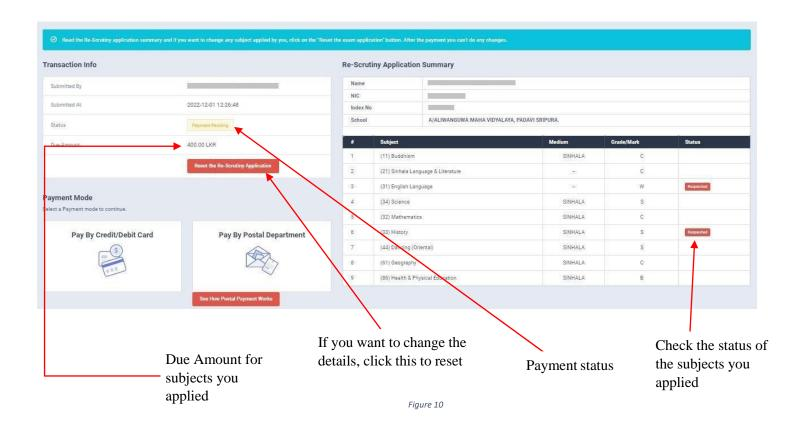
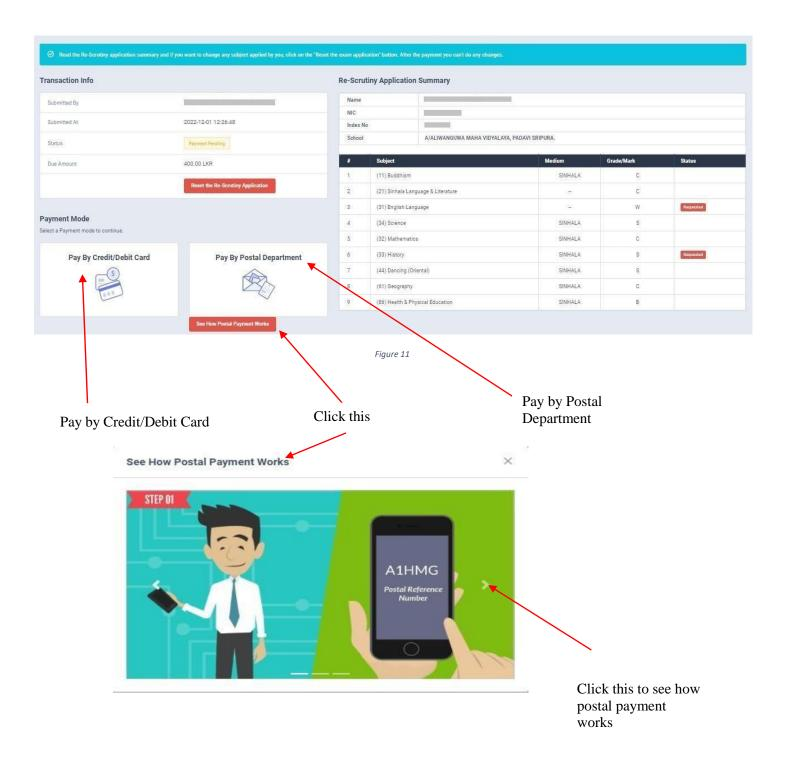


Figure 9



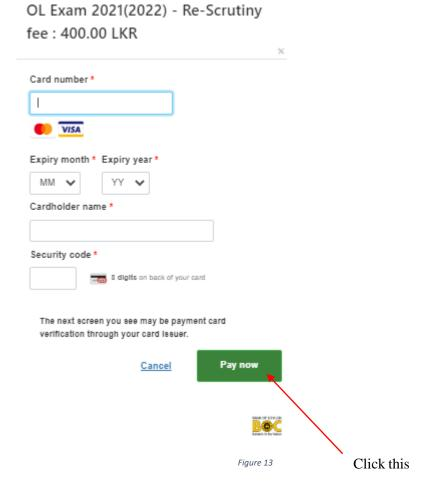
5. If above application summary is correct now you can select a payment mode.

There are **TWO** types of payment methods
Select **ONLY ONE** payment method to pay your Application fee.
Watch "See How Postal Payment Works" video before select the postal payment method




I. Pay by Credit/Debit Card

Enter your Credit/Debit card details and click Pay Now.



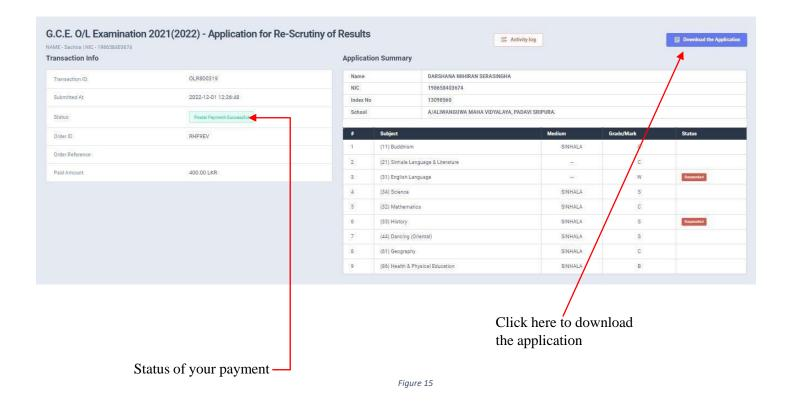
II. Pay by Post Office

When you click the Postal payment you will receive a SMS (with a reference number) to your mobile and pop-up message will be displayed. Read it and click ok.



- Provide the reference number to the post office and pay exam fees.
- You will receive a SMS mentioning that your postal payment is **SUCCESSFUL**.
- After completing the postal payment, download the Application by Login to your account. For this, simply you can use link which was sent to your mobile.

6. After you made the payment, you can download your "Application for Re-Scrutiny of Results"



8. Download the PDF application and keep it safely with you

1 English Language W BIRT	tatus		Grade/Mark	Medium	Subject	05.
06. Are You a School Candidate! YES: 07. Examination denter ID 2259 08. Information about the Payment Amount (LKR): Number of the Receipt: Number of the Receipt: Neference No. Reference L. M. D. Dharmasena	russiant	- 1		- Prediction	CONTRACTOR	-
07. Examination Center ID 2259 08. Information about the Payment Amount (LKR): 498.80 Payment Machod: 6 Number of the Receipt: 0L4899319 Date 2022 Reference No. 989-550	prested	_	s	SINHALA		2
						-
Note: Keep this application safe with you for future reference, no must to post or copy of this to Department of Examinations. This is a computer-generated document, no signature is required.	or email any		of Examinations.	this to Department	copy o	Not

Figure 16

• For further details contact;

 $School\ Examinations\ Evaluation\ Branch-0112785231,\ 0112785681,\ 0112785216$ $Email\ Address\ -\ evaluation.exams@gmail.com$

• For more technical support contact;

Online Unit - 0113671568, 0113661122 Email Address – doeonlineexams@gmail.com