Instructions to applicants

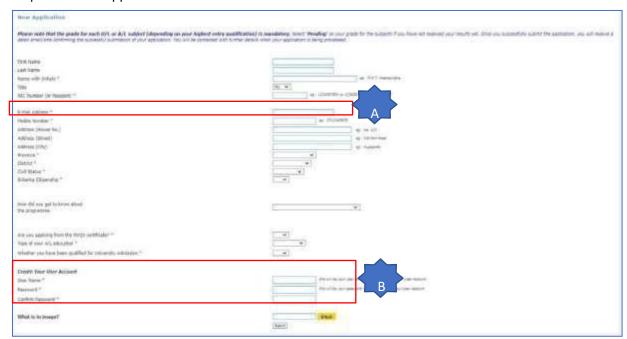
- Please see the **Advertisement for Degree Programs 2023/24** before you apply for the Degree programs.
- You can apply online from the Ocean University website('https://ocu.ac.lk') via the online application link supplied at the **Homepage**.
- **O** Be sure to upload a copy of the relevant qualification certificates, receipt of payment of the application processing fee of Rs.1500/ = (which may be obtained from any People's Bank branch by paying to the credit of the "Vice Chancellor, Ocean University of Sri Lanka, Account Number 214100163629909 at Peoples bank Mutwal branch'').
- O If you have any clarifications contact via messages, Assistant Registrar through WhatsApp to the 0711730540 or email to dilantha.perera@ocu.ac.lk or ICT Instructor through WhatsApp 0711901970 or email to tharinduw@ocu.ac.lk
- Application Extended Closing date is 31/10/2023.
- O After filling in your application form, keep a softcopy or a printed copy with you which must be necessary when you attend the interview. Please do not send the applications(Hard copies) via registered post.

Application procedure for new applicants,

- Follow the web link to fill your details and after you complete, check twice before press the submit button.
- You must write down and keep your username and password before leave to the next page.
- Then the Login page appears for you to login to the applicant's account
- O Login to the account using your username & password.
- O Then upload the scanned soft copies of your educational documents using the 'Upload My Documents' link at the left of the page (you need to prepare scanned soft copies of your Educational certificates, Birth certificate, NIC Copy, scanned copy of Payment slip etc. before this stage).
- O Upload your payment slip to Upload My Documents →Application Payment Slip
- Please don't use to the upload your payment slip using the "*uploading my payment slips*" link(
 This is only for the Registration payment slip upload).

- O You can edit/change and update the details of your account using the link 'My Details Add/Edit'.
- Please notice the closing date for applications and make sure to submit your applications before that.
- Please note that you are requested to keep the printed Application and Payment Receipt along with you as for evidence of required payment (copy of the paying in voucher, if paid to bank) to present in future official purposes.

Step 01: Fill the application form





Make sure this is an email address that you have access to

```
E-Mail Address *
```



For the user name you can put as your first name and Initial from the last name

Example: Applicant name – Asanka Perera

User name: AsankaP or AsankaPE


Create Your User Account		
User Name *	this will be your user name when you log in to yo	or User Account
Password *	this will be your password when you sog in to you	ir User Account
Confirm Password *		

Step 02: Login to your account and Complete the application

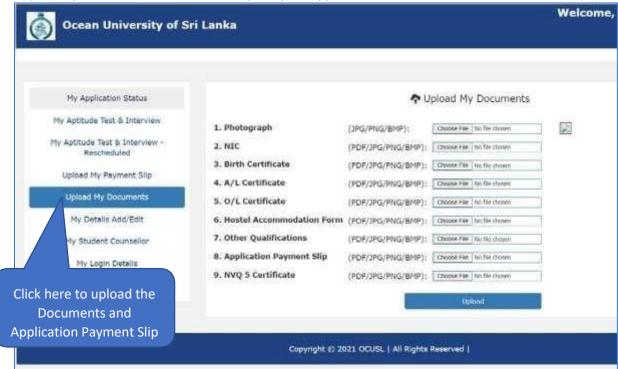
https://emis.ocu.ac.lk/app/applicationlogin.php







Step 03: Upload the documents to Complete your application



If you forgot your password



